

Local Pensions Partnership Administration

Havering Pension Fund

Quarterly Administration Report

1st January – 31st March 2023

Ippapensions.co.uk

CONTENTS

Section	Page
Definitions	3
Our Core Values	4
Annual Plan	5
Executive Summary	6
Fund Membership	8
Casework Performance Against SLA	10
Helpdesk Calls Performance	13
Customer Satisfaction Scores	16
PensionPoint: Member Online Portal	19
Employer Engagement & Communication Activity	21
Data Quality	28



DEFINITIONS

Page 9

Total Fund Membership

Total Fund Membership is the number of Member records held on the LPPA pensions administration system that are contributing to, awaiting benefits, or receiving benefits from the pension fund.

Current Age Demographic

The age profile of the Membership is split across three types of status: *Active Members* – Members who are currently contributing toward their pension benefits.

Deferred Members – Members who hold a deferred benefit in the fund. Pensioner Members – Pensioners and Dependants who are currently receiving a pension.

Page 11

Casework Performance Against SLA

Performance is measured once all information is made available to LPPA, to enable them to complete the process. All casework has a target timescale in which to complete the process, and performance is measured as the % of cases that have been completed within that timescale.

Page 12

Casework Performance Against SLA

The category of 'Other' on this page covers cases including, but not limited to:

- Benefit revisions
- Maternity/paternity cases
- Ill Health cases
- Scheme Opt-Out cases
- Cases raised to cover 'Member Online Portal' registration queries
- P60 queries
- 50/50 scheme changes
- APC / AVC queries

Please note the number of cases brought forward, does not match the corresponding number of outstanding cases reported in the previous quarter (due to reasons including the deletion of cases during the current reporting period).

Page 14 & 15

Helpdesk Performance

Average wait time measures the time taken from the caller being placed into the queue, to them speaking with a Helpdesk adviser.

The percentage of calls answered does not include calls that are abandoned by the caller where the wait time is less than 2 minutes.

All figures reported in this section are non-client specific, as not all member calls are dispositioned at client level. This means that call volumes and wait times are not at client level - however, as calls are answered (through our various IVR options) in relation to wait time, performance across all LPPA clients is broadly the same

As the needs of our business, Clients and Members change, we adapt our reporting to suit the current trends and ensure sight of common topics. For this reason it is necessary to update and add new topics in the reason for calls. To accommodate the multitude of reasons we have created a "Other" category which includes (but not limited to) 'Information Only', 'Website', 'Resend Documents'.

Page 17 & 18

Customer Satisfaction Scores

The overall Helpdesk and Retirement satisfaction scores includes the percentage of people who provided a satisfied or neutral response.

Page 20

Member Online Portal

The number and % of Members that are registered for the Member Online Portal, including a quarterly view.

Page 29

Common/Conditional Data Fails

The Pension Regulator requires Administrators to keep Member data up to date to ensure benefits are accurately paid. This is split by Common Data (details that are specific to the Member) and Conditional Data (data that is related to the pension).

Individual Fails shows the total number of unique Members that have a single or multiple number of Common Data or Conditional Data fails. On both charts, the Accuracy Rate (%) then compares the number of Individual Fails to the total number of Scheme Members.

For more detail on the Data Items / Error types presented in these charts, please visit either the <u>TPR</u> or <u>PASA</u> (The Pension Administration Standards Association) websites.

OUR CORE VALUES

This administration report is produced in accordance with the Service Level Agreement (SLA) for the provision of pension administration services.

The report describes the performance of Local Pensions Partnership Administration (LPPA) against the standards set out in the SLA.

Within LPPA, our values play a fundamental role in guiding our behaviour as we grow our pensions services business and share the benefits with our Clients.



ANNUAL PLAN





	Apr 22	May 22	Jun 22	Jul 22	Aug 22	Sep 22	Oct 22	Nov 22	Dec 22	Jan 23	Feb 23	Mar 23
Annual Benefit Statement and Newsletter to Deferred Members			✓									
Pension Increases		✓										
Annual Benefit Statement and Newsletter to Active Members					✓							
Pension Saving Statements							✓					
HMRC Scheme Returns							✓					
IAS19 data				✓	✓				✓			~

EXECUTIVE SUMMARY

Forward thinking...
Working together...
Doing the right thing...
Committed to excellence...

This performance report covers the reporting period of Q4 2022/23 (January – March 2023)

The second phase of the PACE migration to move to our new pensions administration system is now complete.

To help us manage this significant change programme, we agreed a period of temporary relaxed SLAs for all clients between March – May 2022 and then again between November – January 2023.

The usual overall SLA target is 95%, and this target was relaxed as follows:

- High priority relaxed SLA for 3-months post go live (relaxed to 90% target SLA)
- Other cases relaxed SLA for 3-months post go live (relaxed to 70% target SLA – with the exception of no breach in statutory deadlines, disclosure or a guarantee period)
- Ill-health estimates/retirements prioritised
- Helpdesk call and web form wait times are likely to increase and we will
 manage this by proactively updating messages on our website, in the IVR
 when we receive calls and when a web-form is submitted to us

PRIORITY	CASE TYPE			
HIGH	Deaths • Retirements deferred • Retirements active			
OTHER	New Starters • Refunds • Transfers Out • Transfers In Divorce • Aggregation • Deferred Benefits • Estimates – member Estimates – employer • Correspondence			

Payroll

No disruption to pensioner payroll or lump sum payments (this equates to over £100m, across all clients, in pension payments per month).

Statutory Deadlines

No statutory deadlines were due during the period.

Casework SLA Performance

Casework performance for the period was impacted by the final Phase 2 Pace migration, and this migration contained the largest number of clients in a single go live (5 clients). The spikes in work created by the migrations adversely impacts performance. Relaxed SLAs applied through to the end of January to support Pace transition.

As outlined in previous quarterly performance reports, casework performance measures to the end of Q3 from UPM were not directly comparable with how they were measured from the previous system and were in excess of contractual obligations. Significant activity has taken place to ensure that we can measure performance in line with contractual obligations. The Q4 performance report is now measuring performance in line with contractual obligations.

EXECUTIVE SUMMARY CONTINUED

Forward thinking...
Working together...
Doing the right thing...
Committed to excellence...

Satisfaction Scores


Helpdesk satisfaction scores has reduced slightly during the period. At the end of Q3, satisfaction was 80%, at the end of Q4 satisfaction was 78%.

Retirement satisfaction scores remained the same during the period. At the end of Q3, satisfaction was 64%, at the end of Q4 satisfaction was also 64%. Satisfaction scores have been impacted by the phase 2 migrations and spikes in work which we currently have plans in place to work through.

Pensions Helpdesk

Helpdesk performance for the period has seen average wait times remain slightly higher, average 9 minutes, than our non-contractual target of 4 minutes. In January the average wait peaked at 10 minutes as performance was adversely impacted by higher call volumes at the start of the month, driving up average wait times.



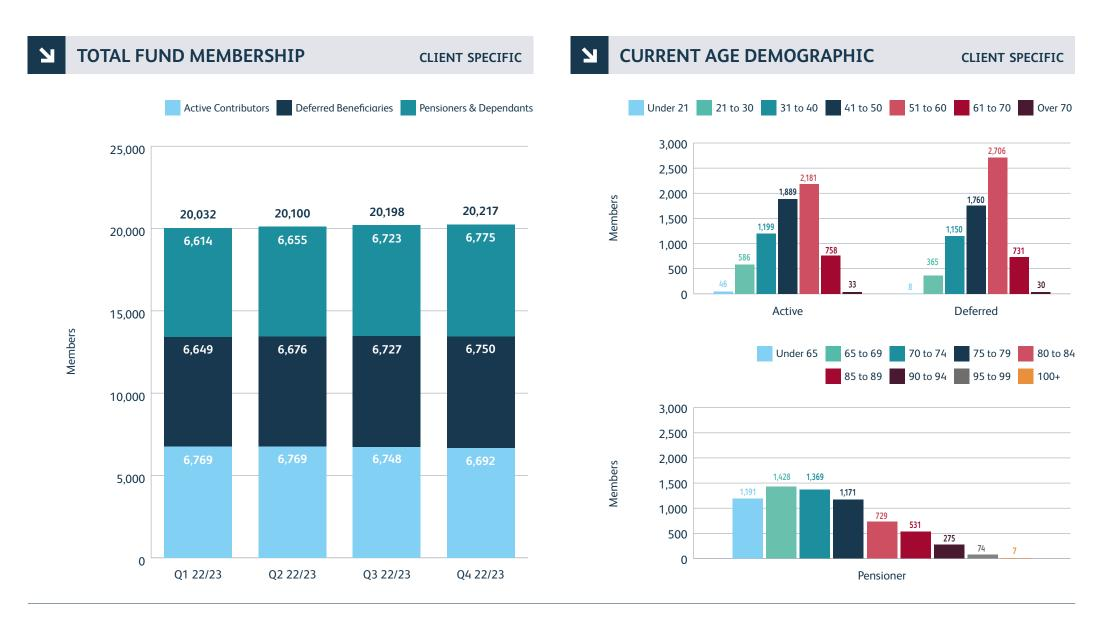


Fund Membership

In this section...

- Total Fund membership
- Current Age Demographic

TOTAL FUND MEMBERSHIP



Casework Performance Against SLA

In this section...

- Performance All cases
- Performance Standard

CASEWORK PERFORMANCE AGAINST SLA

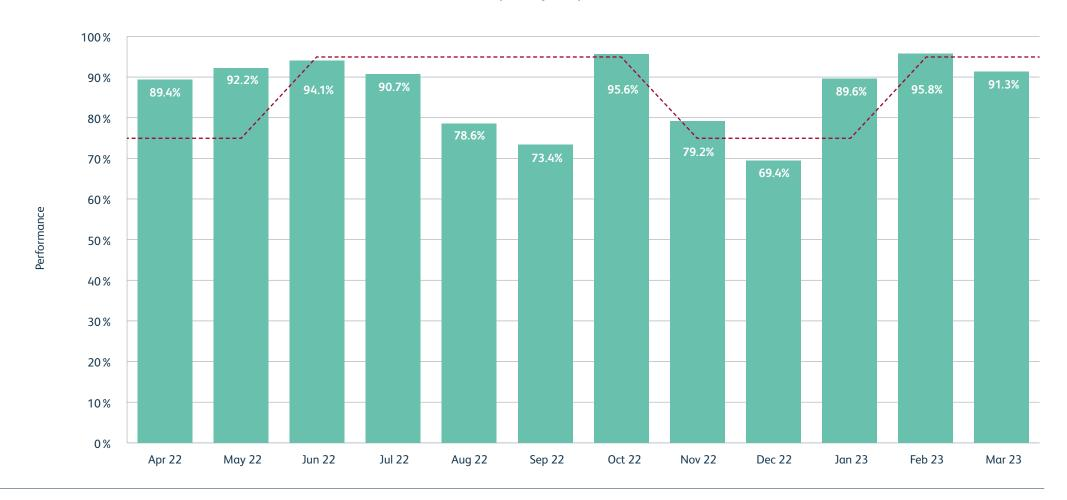
2

PERFORMANCE – ALL CASES

CLIENT SPECIFIC

----- Target

The quarterly SLA performance was 92.1%



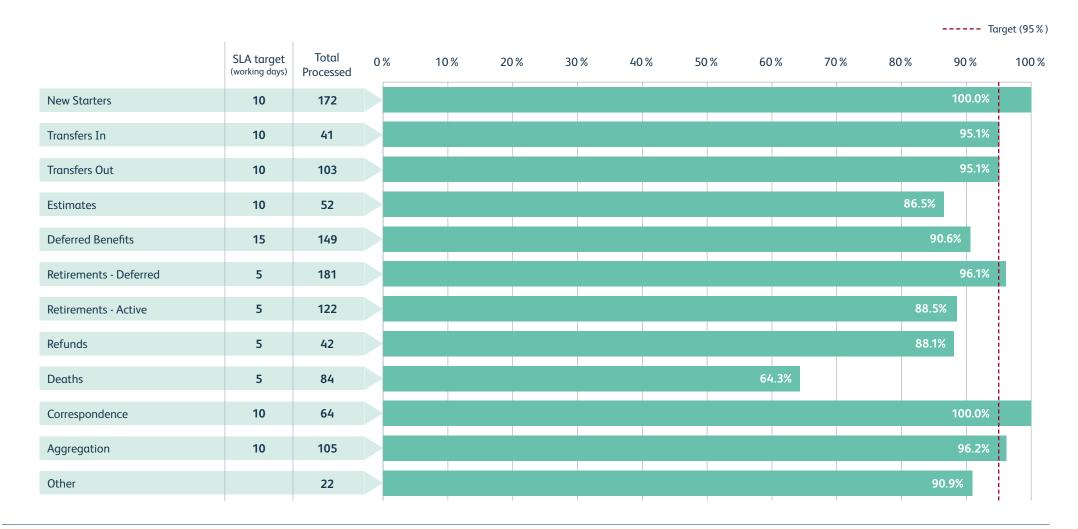
CASEWORK PERFORMANCE AGAINST SLA

For annual data,
please see the
Annual Appendix –
page 6

2

PERFORMANCE STANDARD

CLIENT SPECIFIC



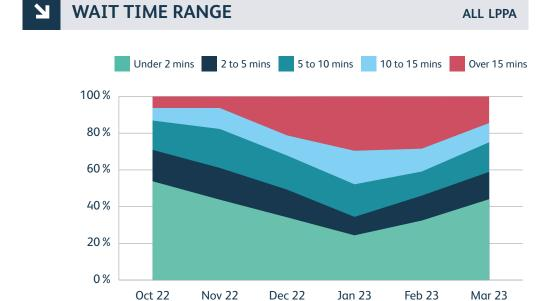
Helpdesk Calls Performance

The Helpdesk deals with all online enquiries and calls from Members for all funds that LPPA provide administration services for.

In this section...

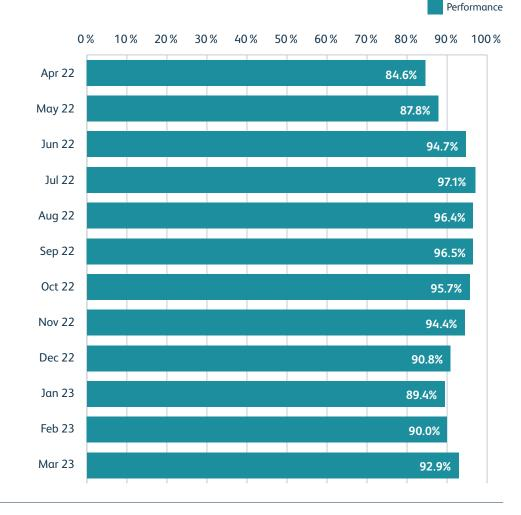
- Wait time range
- Calls answered (%)
- Total calls

HELPDESK CALLS PERFORMANCE



	Under 2 mins	2 to 5 mins	5 to 10 mins	10 to 15 mins	Over 15 mins
Oct 22	53.8 %	17.1 %	16.0 %	6.8 %	6.3 %
Nov 22	43.8 %	17.3 %	21.2 %	11.4 %	6.3 %
Dec 22	34.2 %	15.1 %	18.6 %	11.0 %	21.2 %
Jan 23	24.4 %	10.0 %	17.8 %	18.3 %	29.6 %
Feb 23	32.4%	13.6 %	13.1 %	12.5 %	28.4%
Mar 23	44.1 %	14.9 %	16.1 %	10.5 %	14.5 %

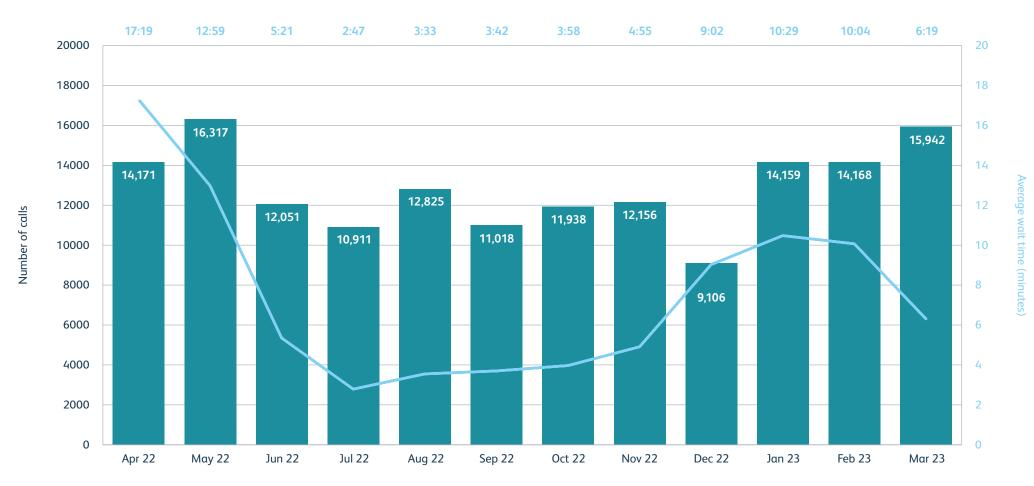




HELPDESK CALLS PERFORMANCE

Y TOTAL CALLS





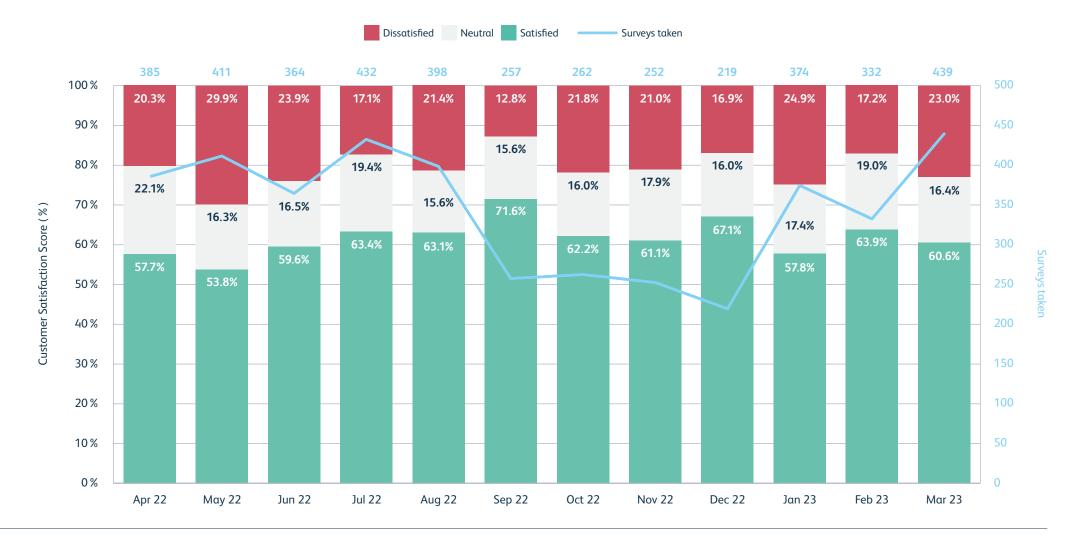
Customer Satisfaction Scores

In this section...

- Helpdesk calls satisfaction
- Retirements

CUSTOMER SATISFACTION SCORES


► HELPDESK CALLS SATISFACTION ALL LPPA



CUSTOMER SATISFACTION SCORES

Please note:

Surveys were paused in February and reinstated in March, following a review of the process. Some surveys were being issued before payment had been made to the member – the timing of the survey has now been updated to correct this.





PensionPoint Member Online Portal

In this section...

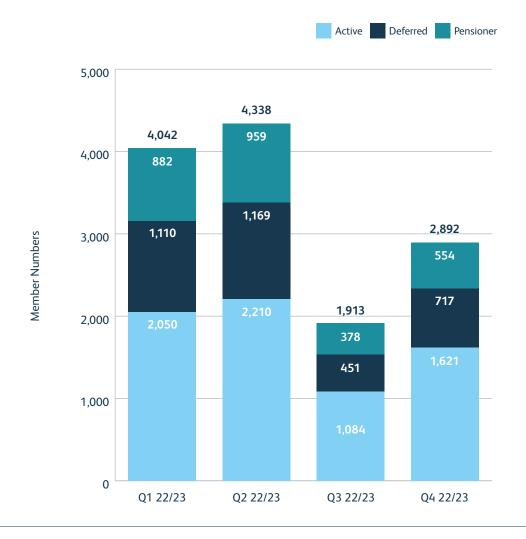
Members registered

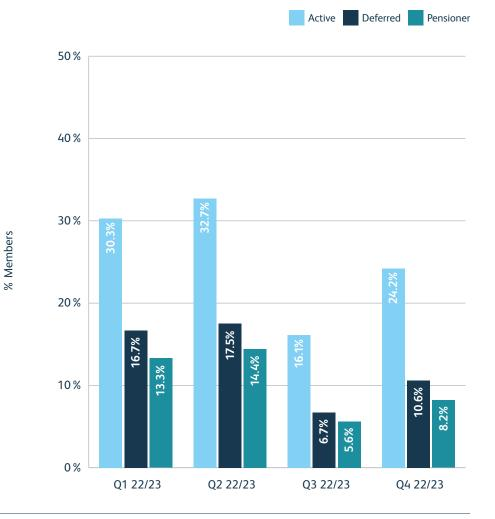
PensionPoint MEMBER ONLINE PORTAL

2

MEMBERS REGISTERED

CLIENT SPECIFIC





Employer Engagement & Communication Activity

In this section...

- Delivered
- Scheduled
- Engagement communications

For annual data, please see the Annual Appendix – pages 7-19

7

DELIVERED

- 1. A <u>member panel email</u> was issued, asking for feedback on the new LPPA Help Hub, which was launched in December on the LPPA website.
- 2. Emails, to a cross-section of members from all clients, inviting them to **join the member panel** were sent out in January.
- 3. A pension increases web page was created to update members on the latest pension increases.
- 4. Further website developments (additional pages) went live in Q4 including:
 - New Joiners
 - Member contribution rates (23/24)
 - Additional Pension Contributions (APC)
 - Pension pay dates (23/24)
 - Updating Your Bank Details
 - Retirement Guide for Leavers (updated)
 - Tier 3 Ill Health Retirement (updated)
- In preparation for McCloud remedy, <u>further communications</u> were issued to fund employers to ensure that historic data submissions have been accurately supplied (specifically hours worked and service break data).
- 6. A McCloud roadmap webpage was also created for our clients.
- 7. Several bite-sized video FAQs were developed to help answer some of the more popular member questions, including opting out, and information on the 50:50 option.

- New Frequently Asked Questions (FAQs) were added to the LPPA website, following the Spring Budget, <u>including updates on Lifetime Allowance</u> (<u>LTA</u>) and <u>annual allowance</u>. A news story was also added to the <u>website</u>.
- 9. The automated Helpdesk (recorded) message was updated to include details of how to access P60 documents for retired members (from April).
- 10. A joint press release was issued with Civica, following the completed switch to the UPM administration platform.
- 11. LinkedIn posts were issued in Q1 covering a wide range of topics including:
 - Pension health checks
 - LPPA's Cyber Essentials Plus certification
 - Pension increases
 - Safer internet day
 - PensionPoint ('register to enjoy the benefits')
 - Employer Monthly Return training
 - LGBT history month
 - Chinese New Year
 - '100,000' members registered on PensionPoint
 - International Women's Day
 - LPPA Client forum
 - Spring Budget (2023)
 - Monthly Returns

7

DELIVERED CONTINUED

- Happy Easter
- Happy Ramadan
- 12. Pension Pulse bulletin a UPM special was issued to employers in January, followed by a 'financial year end' special in March.
- 13. Employer training sessions were delivered with a focus on monthly returns and navigating the UPM employer portal, including:
 - UPM employer portal training (sessions to support with general navigation and submitting the monthly return data file)
 - Monthly Return Training regular training sessions available for employers to attend, with a demonstration of the upload of Monthly Return file via UPM employer portal.
 - Remote employer visits conducted to support with navigating the UPM employer portal.
 - Employer visits (training sessions and support meetings) continue to be delivered remotely.

- 14. Member Sessions were delivered, all bookable via the LPPA Member Training page, including:
 - Making Sense of your Pension (online sessions are aimed at members to help improve their knowledge of their pension, whether they have recently joined the scheme, or have been in the scheme a while).
 - Making Sense of Retirement (sessions are aimed at Members who are reaching retirement age (age 55 and over) to help improve their knowledge of the retirement process and claim their pension).

7

SCHEDULED

- 1. All employers will be required to provide monthly data submissions to LPPA from the 10 May 23 (previously only employers of specific funds supplied monthly data files), and training will continue to be delivered by the engagement team in support of this.
- 2. P60's will be uploaded to members online accounts (PensionPoint) before the end of May, and email notifications will be issued across the period April to May (paper copies will be mailed to members who have requested them).
- 3. The LPPA online Spring Newsletter for retired members will be issued around the same time as P60's.
- 4. ABS notification activity will be planned in Q1, with communications scheduled for delivery in line with statutory deadlines (by the end August).
- 5. The LPPA online Summer Newsletter for Active and Deferred retired members will be issued around the same time as ABS communications.

7

ENGAGEMENT COMMUNICATIONS

CLIENT SPECIFIC

- UPM employer portal training was delivered and 1 Havering Pension Fund employer attended
- Monthly return training was delivered and 1 employer attended
- Scheme Leavers training was delivered with 1 employer in attendance
- LGPS Scheme Essentials training was delivered and 1 employer from Havering Pension Fund attended
- 1 Havering fund member attended the Making Sense of your Pension session







EMPLOYERS

CLIENT SPECIFIC

Date	Employer	Activity	Number in attendance
10 Jan	Unity Schools Partnership	UPM Employer Portal	1
19 Jan	Unity Schools Partnership	LGPS Scheme Essentials	1
22 Feb	L B Havering	Submitting Monthly Returns	1
09 Mar	LB	Scheme Leavers	4



MEMBERS

CLIENT SPECIFIC

Date	Employer	Activity	Number in attendance
06 Mar	Havering Fund Members	Making sense of your pension	1

For annual data, please see the Annual Appendix – pages 17-19

1

EMAILS - EMPLOYERS

CLIENT SPECIFIC

EMAILS - MEMBERS

CLIENT SPECIFIC

January

- Pension Pulse (UPM Special)
- Monthly data returns training

February

• Annual returns / Important information on 2022 / 23 submissions

March

- Annual returns / Important information on 2022 / 23 submissions (Reminder)
- Pension Pulse
- McCloud Data Collection (first)
- McCloud data file collection (follow up)

January

• Member training - Making Sense of Your Pension / Retirement

February

• Member panel / News Hub (small selection across multiple funds)

March

• Member panel / invitation (small selection across multiple funds)

Data Quality

In this section...

- Common data
- Conditional data

DATA QUALITY (TPR SCORES)

7

COMMON DATA

CLIENT SPECIFIC



CONDITIONAL DATA

CLIENT SPECIFIC

Data Item	Active	Deferred	Pensioner / Dependant
Invalid or Temporary NI Number	0	5	13
Duplicate effective date in status history	0	8	4
Gender is not Male or Female	0	0	0
Duplicate entries in status history	2	10	16
Missing (or known false) Date of Birth	0	0	0
Date Joined Scheme greater than first status entry	3	1	0
Missing Surname	0	0	0
Incorrect Gender for members title	0	0	0
Invalid Date of Birth	4	0	0
No entry in the status history	1	0	0
Last entry in status history does not match current status	13	6	1
Member has no address	4	149	25
Missing Forename(s)	0	0	0
Missing State Retirement Date	0	0	0
Missing postcode	7	170	57
Missing Date Joined Pensionable Service	2	0	0
Total Fails	36	349	116
Individual Fails	31	188	85
Total Members	6,692	6,750	6,775
Accuracy Rate	99.5%	97.2%	98.7%
Total accuracy rate			98.5%

Data Item	Fails
Divorce Records	0
Transfer In	24
AVC's/Additional Contributions	12
Deferred Benefits	3
Tranches (DB)	0
Gross Pension (Pensioners)	2
Tranches (Pensioners)	0
Gross Pension (Dependants)	5
Tranches (Dependants)	11
Date of Leaving	211
Date Joined Scheme	216
Employer Details	1
Salary	233
Crystallisation	237
Annual Allowance	202
LTA Factors	144
Date Contracted Out	4
Pre-88 GMP	142
Post-88 GMP	318
Total Fails	1,765
Individual Fails	1,350
Total Members	20,217
Accuracy Rate	93.3%

Local Pensions Partnership Administration